

# **Performance Dashboard**

8.1

750 Tourism Sustainability

Commitment supporters

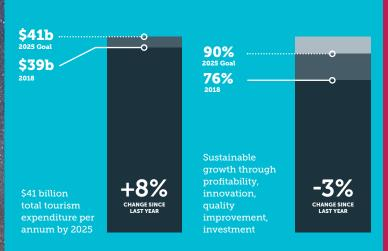
as at Feb 2019.

2018 Sustainability Commitment Score

+0.1 change since last year

8.4 TSC supporters; 7.9 non-TSC supporters. Based on average results for the 8 industry goals. **9.4** 2025 Goal

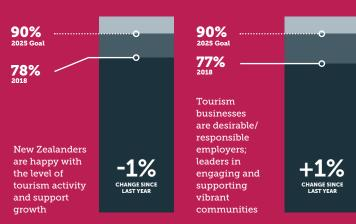
### **ECONOMIC**



**Industry Revenue** 

Sustainable Growth

### **HOST COMMUNITY**



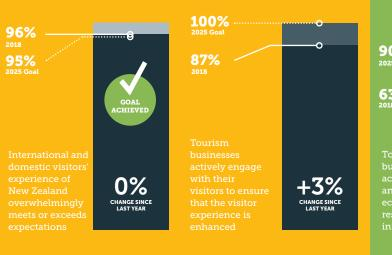
Host Community Satisfaction

Community Engagement

#### **VISITOR**

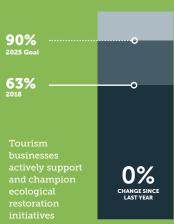
## **ENVIRONMENT**

100%



**Visitor Experience** 

Visitor Engagement



itiatives

**Ecological Restoration** 

Tourism businesses are measuring, managing and minimising their environmental footprint

**Minimising Footprint** 

